## **DISTRICT NUTRITION PROFILE**

# Led by IFPRI

## **MOGA | PUNJAB**

## **MARCH 2022**

## **About District Nutrition Profiles:**

PØSHAN

District Nutrition Profiles (DNPs) are available for 707 districts in India. They present trends for key nutrition and health outcomes and their cross-sectoral determinants in a district. The DNPs are based on data from the National Family Health Survey (NFHS)-4 (2015-2016) and NFHS-5 (2019-2020). They are aimed primarily at district administrators, state functionaries, local leaders, and development actors working at the district-level.



**Figure 1:** Map highlights district Moga in the state/UT of Punjab

## What factors lead to child undernutrition?

Given the focus of India's national nutrition mission on child undernutrition, the DNPs focus on the determinants of child undernutrition (Figure on the left). Multiple determinants of suboptimal child nutrition and development contribute to the outcomes seen at the district-level. Different types of interventions can influence these determinants. Immediate determinants include inadequacies in food, health, and care for infants and young children, especially in the first two years of life. Nutrition-specific interventions such as health service delivery at the right time during pregnancy and early childhood can affect immediate determinants. Underlying and basic determinants include women's status, household food security, hygiene, and socio-economic conditions. Nutrition-sensitive interventions such as social safety nets, sanitation programs, women's empowerment, and agriculture programs can affect underlying and basic determinants.

#### Optimum fetal and child nutrition and development NUTRITION-SPECIFIC **IMMEDIATE DETERMINANTS INTERVENTIONS** Breastfeeding, nutrient-rich Service delivery to mothers and foods, caregiving practices, low infants along the continuum of burden of infectious diseases care, access to health facilities INTERVENTIONS THAT AFFECT UNDERLYING AND BASIC **UNDERLYING AND BASIC** DETERMINANTS DETERMINANTS Women's status, sanitation and 🔇 Women's empowerment, hygiene, food security, sociosanitation, agriculture, and social economic conditions safety net programs Source: Adapted from Black et al. (2008)

## District demographic profile, 2019

Moga



#### Source:

IFPRI estimates - Headcount = Prevalence x Eligible projected population for each district in 2019. Prevalence estimates: NFHS-4 (2015-16) and NFHS-5 (2019-20) state/district factsheets and report. Projected population for 2019 (children <5yrs and women 15-49yrs) was estimated using Census 2011. Data on number of pregnant women, live births, and institutional deliveries are from HMIS. NA: unavailable/implausible data

Citation: Singh. N., P.H. Nguyen, M. Jangid, S.K. Singh, R. Sarwal, N. Bhatia, R. Johnston, W. Joe, and P. Menon. 2022. District Nutrition Profile: Moga, Punjab. New Delhi, India: International Food Policy Research Institute.

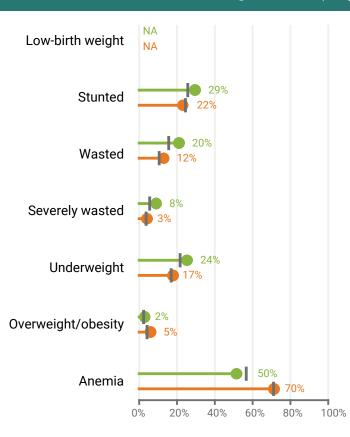
Acknowledgement: Financial support was provided by the Bill & Melinda Gates Foundation through POSHAN, led by the International Food Policy Research Institute. We thank Amit Jena (Independent Researcher) for design and programming support.







## The state of nutrition outcomes among children (<5 years)



Burden of nutrition outcomes (2020) Indicators No. of children (<5 yrs)

Moga

Punjab

2016

202

Moga

Punjab

2016

2020

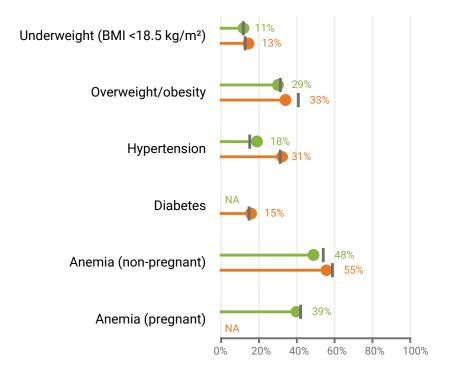
No. of children (<5 yrs)
NA
16,207
8,818
2,245
12,365
3,606
46,467
73,602

Note: NA refers to data unavailable for a given round of NFHS/Census.

#### Points of discussion:

- What are the trends in undernutrition among children under five years of age (stunting, wasting, underweight, and anemia)?
- What are the trends in overweight/obesity among children under five years of age in the district?

## The state of nutrition outcomes among women (15-49 years)



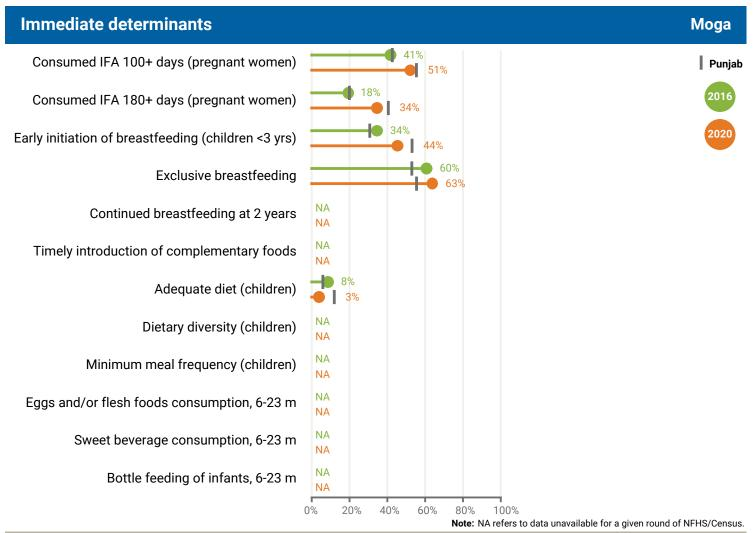
### Burden of nutrition outcomes (2020)

Indicators	No. of women (15-49 yrs)
Underweight	41,329
Overweight/obesity	101,738
Hypertension	95,952
Diabetes	45,699
Anemia (non-preg)	168,240
Anemia (preg)	NA
Total women (preg)	15,808
Total women	307,737

Note: NA refers to data unavailable for a given round of NFHS/Census.

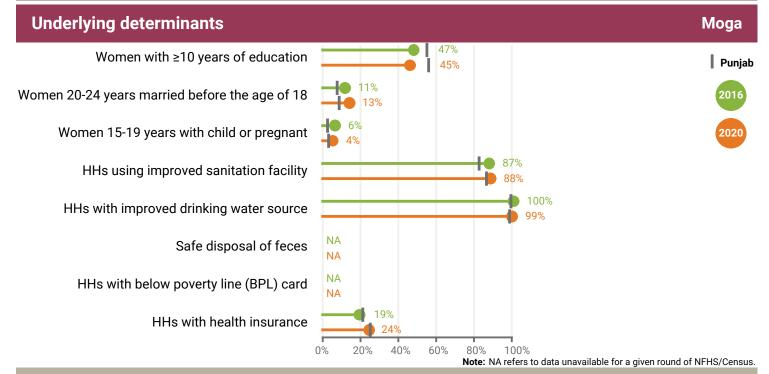
#### Points of discussion:

- · What are the trends in underweight and anemia among women (15-49 yrs) in the district?
- · What are the trends in overweight/obesity and other nutrition-related non-communicable diseases in the district?



#### Points of discussion:

- What are the trends in infant and young child feeding (early initiation of breastfeeding, exclusive breastfeeding, timely initiation of complementary feeding, and adequate diet)? What can be done to improve infant and young child feeding?
- What are the trends in IFA consumption among pregnant women in the district? How can the consumption be improved?
- · What additional data are needed to understand diets and/or other determinants?



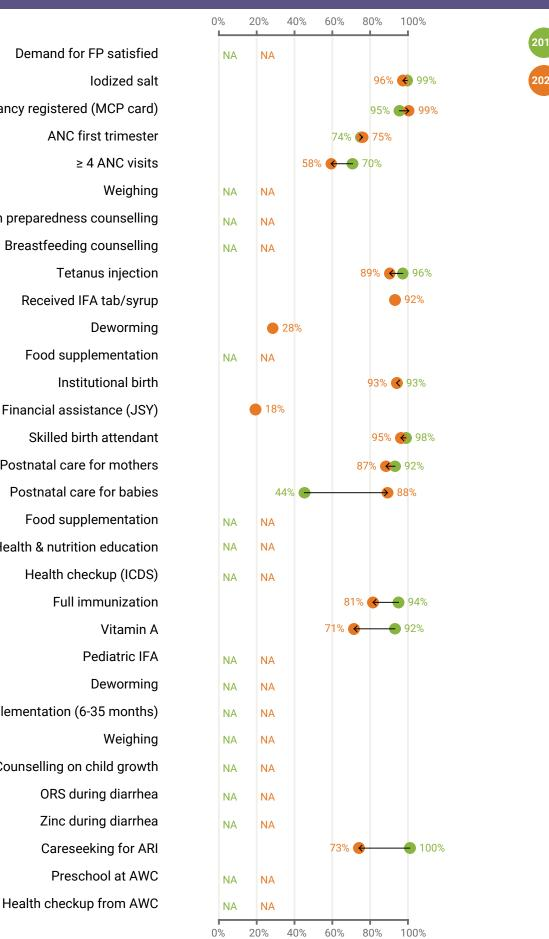
#### Points of discussion:

- · How can the district increase women's literacy, and reduce early marriage, if needed?
- How does the district perform on providing drinking water and sanitation to its residents? Since sanitation and hygiene play an important role in improving nutrition outcomes, how can all aspects of sanitation be improved?
- How can programs that address underlying and basic determinants (education, poverty, gender) be strengthened?
- What additional data are needed on food systems, poverty or other underlying determinants?

3

#### Moga

## Trends in coverage of interventions across the first 1,000 days



Note: NA refers to data unavailable for a given round of NFHS/Census.

Pregnancy registered (MCP card) ANC first trimester ≥ 4 ANC visits Weighing Birth preparedness counselling Breastfeeding counselling **Tetanus** injection Received IFA tab/syrup Deworming Food supplementation Institutional birth Financial assistance (JSY) Skilled birth attendant Postnatal care for mothers Postnatal care for babies Food supplementation Health & nutrition education Health checkup (ICDS) Full immunization Vitamin A Pediatric IFA Deworming Food supplementation (6-35 months) Weighing Counselling on child growth ORS during diarrhea Zinc during diarrhea Careseeking for ARI

Points of discussion:

- · How does the district perform on health and nutrition interventions along the continuum of care? Does it adequately provide both prenatal and postnatal services to women of reproductive age, pregnant women, new mothers and newborns?
- · How has access to health and ICDS services changed over time (food supplementation, health and nutrition education and health checkups)?